


## Hamster Maze


Help each hamster get to the hamster wheel. Then color in the picture. Find out 3 foods that hamsters eat.





# New Puppies

Can you find these hidden objects?





cookie



drumstick



baseball bat









tube of toothpaste

wristwatch

glove



# Silly Pets

Name three things you do that a pet doesn't do.

1	<b>2</b>		3	
Draw a silly picture o	f your pet doing one o	of those things.		

© 2020 Highlights for Children, Inc. All rights reserved. Permission to reproduce and distribute this page is granted by Highlights for Children.



### Bird Café



#### You Need

- Scissors
- Shallow plastic container with lid
- 2 sheets of 8½-inchby-5½-inch craft foam
- Tape
- Hole punch
- 3-foot-long piece of yarn
- Birdseed

#### Before You Begin

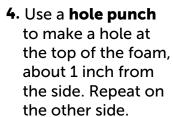
Adult: Cut the rim off the plastic container.



Wrap the craft foam around the container.Tape the foam in place.

1. Cut a rectangular window in the middle of a sheet of craft foam.





**5.** Put one end of the **yarn** through a hole and tie a knot. Repeat on the other side.

Adult: Make a loop knot

in the yarn about 6 inches from the top of the yarn.



6. Fold the other piece of craft foam in half to make the roof. Tape it to the bird feeder. Fill the plastic container with birdseed and hang it in a

